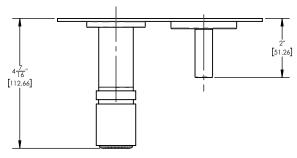
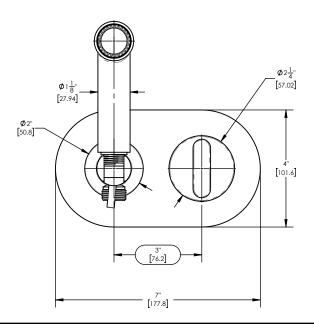
### 183-64



# PRODUCT DIMENSIONS





#### www. phylrich.com

1261 Logan Avenue, Costa Mesa, California 92626. Phone: 714.361.4800 Fax: 714.617.3120

# TECHNICAL DETAILS Number of Handles: 1 Handle Turn Angle: Quarter Turn

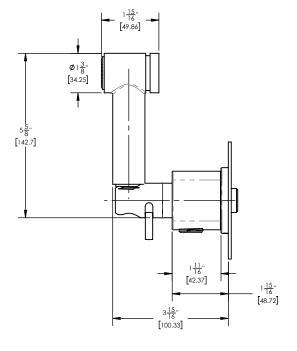
Temperature Controlled By Handles

PRODUCT FEATURES

Style: Contemporary
Collection: Rond

Blade Handle

Handle Turn Angle: Quarter Turn Installation Type: Wall Mounted Primary Material: Brass Valve Material: Ceramic Flow Restriction: 1.8 GPM Water Pressure Maximum: 85 PSI Water Pressure Minimum: 20 PSI Water Pressure Recommended: 60 PSI



ASME A112.181/ CSA B1251, ASME 112.18.2/ CSA B125.2, ANSI NSF, CEC

## WARRANTY

Mechanical Warranty: 10 Years from date of purchase. Finish Warranty: See catalog for further information.